

SEAPORTS AND TERMINALS OF GEORGIA

2023, III QUARTER





20.11.2023

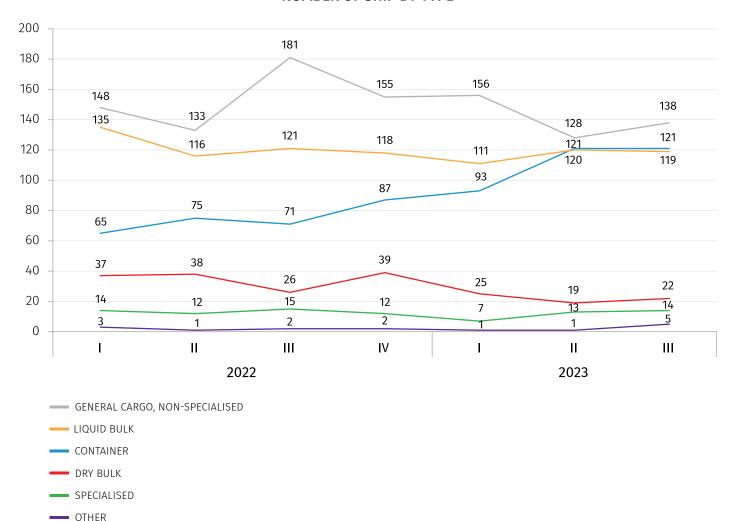
SEAPORTS AND TERMINALS OF GEORGIA

(2023, III QUARTER)

In the third quarter of 2023, 419¹ ships entered the ports and terminals of Georgia, of which 32.9 percent are general cargo carriers, 28.9 percent are container ships 28.4 percent are liquid bulk, 9.8 percent distributed among dry bulk carriers, tugs, passenger and specialized ships.

In the third quarter of 2023, the ports and terminals of Georgia received 70.4 percent more container ships compared to the corresponding period previous year, 1.7 percent less - liquid bulk, 23.8 percent less - general cargo carriers, 15.4 percent less - dry bulk.

NUMBER OF SHIP BY TYPE



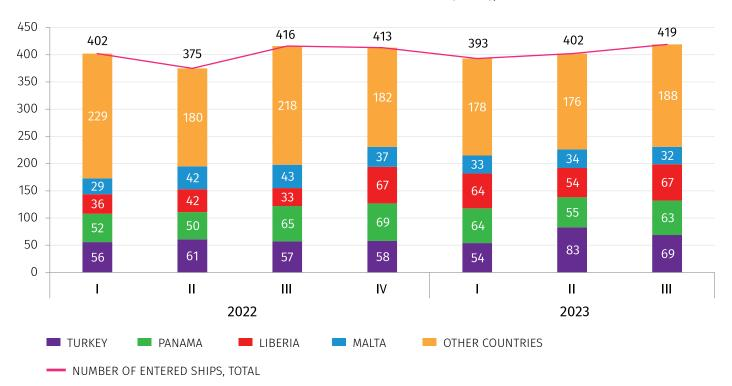
¹Source: Maritime Transport Agency of Georgia



20.11.2023

In the third quarter of 2023, 16.5 percent of the ships arriving at the ports and terminals of Georgia sail under the flag of Turkey, 16.0 percent - under the flag of Liberia, 15.0 percent - under the flag of Panama, 7.6 percent sail under the flag of Malta, 6.0 percent - under the flag of Vanuatu, 4.3 - under the flag of Barbados, 4.1 percent - under the flag of Bulgaria, the rest 30.5 the interest is distributed to other countries.

THE NUMBER OF SHIPS ENTERED IN PORTS AND TERMINALS OF GEORGIA ACCORDING TO THE COUNTRIES OF REGISTRATION (FLAG), UNIT

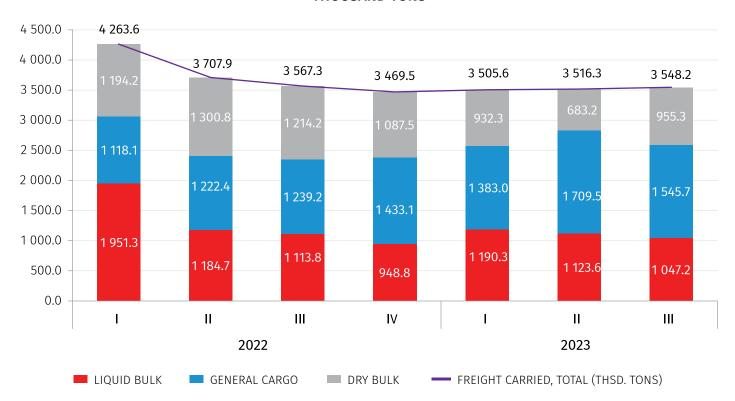


In the third quarter of 2023, ports and terminals of Georgia processed 3548.2 thousand tons cargo, which is 0.5 percent less than the indicator of the same period previous year. 43.6 percent of freight carried is general cargo, 29.5 percent - liquid bulk, 26.9 percent - dry bulk.



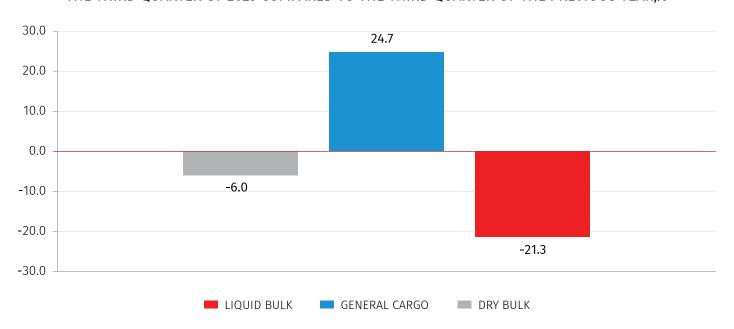
20.11.2023

FREIGHT CARRIED BY TYPES, THOUSAND TONS



CHANGES IN THE VOLUME OF FREIGHT CARRIED IN PORTS AND TERMINALS OF GEORGIA,

THE THIRD QUARTER OF 2023 COMPARED TO THE THIRD QUARTER OF THE PREVIOUS YEAR,%





20.11.2023

In the third quarter of 2023, the ports of Georgia served 5.9 thousand passengers, which is 3.1 times more than the indicator of the same period previous year. In addition, the share of outgoing passengers in the passenger carried slightly higher the share of entered passengers and is 50.8 percent.

PASSENGERS CARRIED IN PORTS AND TERMINALS OF GEORGIA, THOUSAND



National Statistics Office of Georgia

CONTACT PERSONS:

Tinatin Ksovreli, Tel.: 2 36 72 10 (217), E-mail: tksovreli@geostat.ge

Mariam Kavelashvili, Tel.: 2 36 72 10 (020), E-mail: mkavelashvili@geostat.ge

